



PAINT MIXING

FEYRAL – FEYMIX

FEYMIX-AQUA

- USER MANUAL
- DOWNLOAD INSTRUCTIONS
- INSTALLATION INSTRUCTIONS

USER MANUAL

FEYRAL

FEYMIX

FEYMIX-AQUA

OW-MIX

LargoTint 2000 Software 1.3.9-M



1. Introduction

This documentation was compiled to provide support when installing LargoTint and/or updating a recipe. The documentation is divided into three parts:

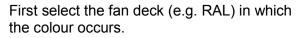
- 1. The first part of the document contains the main short facts, selected answers and solutions to the FAQs.
- 2. The second part of the document contains step-by-step instructions for the use of the download area for paint mixing systems.
- 3. The third part of this document contains step-by-step instructions for the installation of LargoTint. You will also find instructions for updating a recipe.



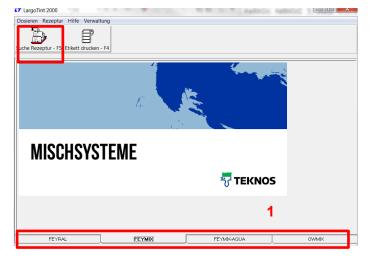
3. Searching for a recipe

First select the tinting system you require. 2 The following are available: FEYRAL, FEYMIX, FEYMIX-Aqua, OWMIX (red highlighting 1).

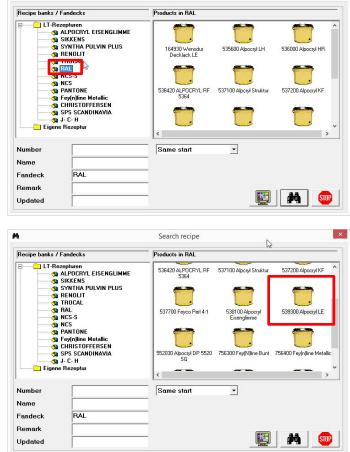
First select the tinting system you require. The following are available: FEYRAL, FEYMIX, FEYMIX-Aqua, OWMIX (red highlighting 1).



M



Search recipe



Now select the required quality (e.g.: Alpocryl LE). Then select the required colour in one of the three following ways:

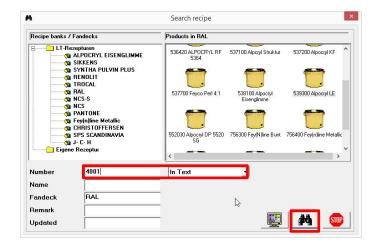


Version 1) Enter the colour

directly

Enter the colour directly and search for the recipe with the binoculars

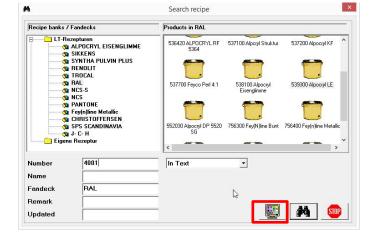
IMPORTANT: Set the search term to "In Text", whereby it is also possible to search for colour fragments

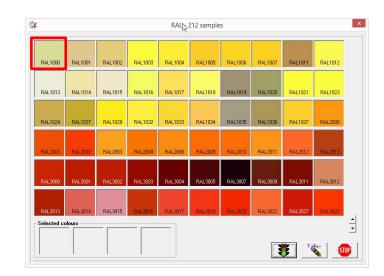


Version 2) Display fan deck

You are not sure of the colour designation and want to look at an overview to make your selection.

Click on the monitor to display all the colours.



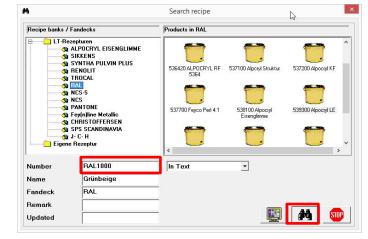


First select the required colour (e.g. RAL 1000) by double-clicking.



The colour is selected and entered into the "Number" field.

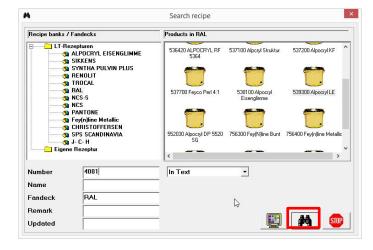
You can then view the recipe by clicking the binoculars.



Version 3) Table view

You would like to select the required colour from a table.

Click on the binoculars to view all colours in a table.



Select the required recipe by doubleclicking.

Number	Name	Fandeck	Updated Base	^
RAL1000	Grünbeige	RAL	20151201	
RAL1001	Beige	RAL	20160303	
RAL1002	Sandgelb	RAL	20120216	
RAL1003	Signalgelb	RAL	20120125	
RAL1004	Goldgelb	RAL	20151117	
RAL1005	Honiggelb	RAL	20141020	
RAL1006	Maisgelb	RAL	20151022	
RAL1007	Narzissengelb	RAL	20121019	
RAL1011	Braunbeige	RAL	20160115	
RAL1012	Zitronengelb	RAL	20070531	
RAL1013	Perlweiss	RAL	20160318	
RAL1014	Elfenbein	RAL	20120502	
RAL1015	Hellelfenbein	RAL	20160317	
RAL1016	Schwefelgelb	RAL	20150213	
RAL1017	Safrancelb	RAL	20160128	~
<				>



Enter the required quantity for the recipe and confirm by clicking the traffic lights.



The recipe is then displayed.

r Dispense Recipe He	lp Maintenance	Largo	Tint 2000	J.	-	
earch recipe - F5 Prin	t label - F4					
Name	RAL1000 Grünbeige RAL	Updated 01.12.2	015	2	ALPOCRYL EMAILLACK LE Seidenglänzender Ziweikomponentenlan hardbasis Mischen (D: Imm Härter 272) Amendungen 51 vol.) Toptzet e.a. 2- 20°C. Spritzviskostät 18-20 Sek. (Dil Verdinnen mit 20-30 %. Verdinnung 13 Schleitfbar nach ca. 1 Stunde bei 20°C Beachten Sie das entsprechende Mirf Peintrue 3 2-oomo. satiné à base de n	I. (für spez. I Stunden bei I 4-Becher. 000 oder 95. Statt
Batch size Alp	ocryl LE	▪ Kg			Mélanger 10:1 par vol. avec durcisseu des applications spéciales 5:1 vol.) Po	ir 279. (pour st-life env.
53700080	LE 80 weiss	▪ Kg	791.96g	1	Mélanger 10:1 par vol. avec durcisseu des applications spéciales 5:1 vol.) Pi 24 heures à 20 °C. Miscosité à gicler 1 DIN 4. Biluer avec 20-30 % de dilutif 1 Ponçable après env 1 heure de sécha	nr 279. (pour pt-life en v. 8-20 sec./coup 13000 ou 95. ge à 20 °C.
53700080 537000182	LE 80 weiss LE 182 Schwarz	▪ Kg	17.96g		Mélanger 10:1 par vol. avec durcisseu des applications spéciales 5:1 vol.) P/ 24 heures à 20 °C. Viscosité à gicler 1 DIN 4. Diluer avec 20-30 % de diutif 1	ur 279. (pour pt-life en v. 8-20 sec./coup 3000 ou 95. ge à 20 ℃.
53700080	LE 80 weiss	▪ Kg			Mélanger 10:1 par vol. avec durcisseu des applications spéciales 5:1 vol.) Pi 24 heures à 20 °C. Miscosité à gicler 1 DIN 4. Biluer avec 20-30 % de dilutif 1 Ponçable après env 1 heure de sécha	ur 279. (pour pt-life en v. 8-20 sec./coup 3000 ou 95. ge à 20 ℃.
53700080 537000182 53700021	LE 80 weiss LE 182 Schwarz LE 21 Gelb	▪ Kg	17.96g 62.69g		Mélanger 10:1 par vol. avec durcisseu des applications spéciales 5:1 vol.) Pr 24 heures 3 20°C. Viscosté à gloier 1 DIN 4. Diluer avec 20-30% de dituif 1 Pongable après env.1 heure de sécha Regardez s.v.p. la fiche technique co	nr 279. (pour pt-life en v. 8-20 sec./coup 13000 ou 95. ge à 20 °C.
53700080 537000182 53700021	LE 80 weiss LE 182 Schwarz LE 21 Gelb	▪ Kg	17.96g 62.69g 127.39g	a	Mélanger 10:1 par vol. avec durcisseu des applications spéciales 5:1 vol.) Pr 24 heures 3 20°C. Viscosté à gloier 1 DIN 4. Diluer avec 20-30% de dituif 1 Pongable après env.1 heure de sécha Regardez s.v.p. la fiche technique co	ur 279. (pour pt-life en v. 8-20 sec./coup 3000 ou 95. ge à 20 ℃.
53700080 537000182 53700021	LE 80 weiss LE 182 Schwarz LE 21 Gelb	▪ Kg	17.96g 62.69g 127.39g		Mélanger 10:1 par vol. avec durcisseu des applications spéciales 5:1 vol.) Pr 24 heures 3 20°C. Viscosté à gloier 1 DIN 4. Diluer avec 20-30% de dituif 1 Pongable après env.1 heure de sécha Regardez s.v.p. la fiche technique co	nr 279. (pour pt-life en v. 8-20 sec./coup 13000 ou 95. ge à 20 °C.

4. Elements of the displayed recipe

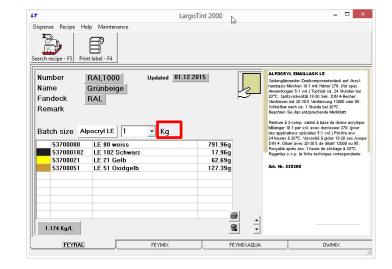
The recipe display contains various elements that help you in your work.

You can change the required quantity directly in the recipe.

7		Larg	goTint 2000	à	×
Dispense Recipe He	lp Maintenance			15	
earch recipe - F5 Prir	nt label - F4				
Name	RAL1000 Grünbeige RAL	Updated 01.12	.2015	Ţ	ALPORYL EMAILLACK LE Seidengintender Zielkomponenteitack auf Arryl- hantasist Mokowi IDI mt Killer 270, (Ur spez. Areendaugen 51 vol) Toptste ca. 24 Stunde hei 2010: Spratividentil 1820 Sie. UNI Heihert Verdiaren mt 2001: Verdiaring 1020 der 65. Beachen ist dar ettsprechende Merkblatt Peatrus 2 Jourg. satlik à base de résine acrylique
Batch size Al	pocryl LE	- Kg			Mélanger 10:1 par vol. avec durcisseur 279. (pour des applications spéciales 5:1 vol.) Pot-life env.
53700080	LE 80 weiss	✓ Kg	791.96g	1	des applications spéciales 5:1 vol.) Pot-life env. 24 heures à 20°C. Miscosité à gicler 18-20 sec./coup DIN 4. Diluer avec 20-30 % de dilutif 13000 ou 95.
53700080 537000182	LE 80 weiss LE 182 Schwarz	▪ Kg	17.96g		des applications spéciales 5:1 vol.) Pot-life env. 24 heures à 20°C. Viscosité à gicler 18-20 sec./coup
53700080	LE 80 weiss	▪ Kg			des applications spéciales 5:1 vol.) Pot-life env. 24 heures à 20°C. Viscosité à gicler 18-20 sec./coup DIN 4. Dituer avec 20-30 % de dilutif 13000 ou 95. Ponçable après env.1 heure de séchage à 20°C.
53700080 537000182 53700021	LE 80 weiss LE 182 Schwarz LE 21 Gelb	√ Kg	17.96g 62.69g		des applications spéciales 5:1 vol.) Portifie env. 24 heures à 20°C. Miscosté à gioler 18-20 sec Joour DIN 4. Diuer avec 20-30° de diutri 13000 ou 95. Ponçable après env.1 heure de séchage à 20°C. Regardez s.v.p. la fiche technique correspondante
53700080 537000182 53700021	LE 80 weiss LE 182 Schwarz LE 21 Gelb	√ Kg	17.96g 62.69g 127.39g		des applications spéciales 5:1 vol.) Portifie env. 24 heures à 20°C. Miscosté à gioler 18-20 sec Joour DIN 4. Diuer avec 20-30° de diutri 13000 ou 95. Ponçable après env.1 heure de séchage à 20°C. Regardez s.v.p. la fiche technique correspondante
53700080 537000182 53700021	LE 80 weiss LE 182 Schwarz LE 21 Gelb	▼ Kg	17.96g 62.69g 127.39g		des applications spéciales 5:1 vol.) Portifie env. 24 heures à 20°C. Miscosté à gioler 18-20 sec Joour DIN 4. Diuer avec 20-30° de diutri 13000 ou 95. Ponçable après env.1 heure de séchage à 20°C. Regardez s.v.p. la fiche technique correspondante



You can double-click on kilos and litres to change the unit of measurement.



If an element of the recipe is highlighted in red, it was rounded by the application.

LT		LargoTint 2000	- 🗆 ×
Dispense <u>Recipe</u> <u>Hel</u> Search recipe - F5	p <u>Maintenance</u>	G	
Number I Name I	RAL9022 Update Periheilgrau nur CA. RAL	928.00g 54.00g 12.00g 54.00g 12.00g 500g	ALPOCHY. EMAILLACK LE Being Directorie Zeeloon poorteelings and Apryl- Apryl Capturistic Carlos and Apryl- and Apryl Capturistic Captures and Apryl- Captures (1) vol.) (Poptain ca. 24 Sounden bei 20°C, Spritzikiosatti 18:0.38 ed. (10) H. 48eben. Statistic Bill carlos and Apryl- Berture Bill carlos and Apryl- Mainger (1) par vol. and General 2000 Mainger (1) par vol. and G
1.078 Kg/L		8	
FEYRAL	FEYMD	K FEYMIX-AQU	

The recipe display is deleted by clicking the bin (FEYCO AG recipes cannot be deleted).

		LargoTint 2000	-	>
earch recipe - F5	p Maintenance		~	
Name	RAL1000 Updated D Grünbeige RAL	11.12.2015	Ţ	ALPORYL EMAILLACK LE Saldenglansnete Zwelomponestentyck auf Acryl- hommonigen 61 (2000) Automaniagen 61 (2000) 2000, Spatrostika (2000) 2000, Spat
53700080	LE 80 weiss	791.96g		des applications spéciales 5:1 vol.) Pot-life env. 24 heures à 20°C. Viscostié à gicler 18-20 sec./cou DIN 4. Diluer avec 20-30% de dilutif 13000 ou 95. Ponçable après env. 1 heure de séchage à 20°C.
537000182	LE 182 Schwarz	17.96g		Regardez s.v.p. la fiche technique correspondante
537000182 53700021 53700051	LE 182 Schwarz LE 21 Gelb LE 51 Oxidgelb	62.69g		
53700021	LE 21 Gelb	62.69g		Regardez s.v.p. la fiche technique correspondante
53700021	LE 21 Gelb	62.69g 127.39g		Regardez s.v.p. la fiche technique correspondante



5. Printing recipes and labels

5.1. Printing labels

To print a label, click "Print label".

Different label types (continuous) can be printed for container marking. Changes must be made according to your printer and individual wishes, whereby the standard print-out of a label is included in the scope of supply.

Enter the required additional text that should be printed on the label.

FEYBAL	FEYMIX		Owmex
	Extra text on	labels	×
tle			

LargoTint 2000

791.96g 17.96g 62.69g 127.39g

8

STOP

Updated 01.12.2015

• Kg

LT Dis

b

Number

Fandeck

Remark

1.17

LT

Name

Recipe Help Mainter

Ì

RAL

/≡(

- 10

Batch size Alpocryl LE

53700080 537000182 53700021 53700051

RAL1000

Grünbeige

LE 80 weiss LE 182 Schwarz LE 21 Gelb LE 51 Oxidgelb _ 🗆 🗙

ALPOCRYL EM

eidenglänzende arzbasis Misch

Art. Nr. 5393

5.2. Print recipe (DIN A4)

To print a recipe, click the printer icon next to the recipe.

Follow the instructions in the print dialogue.

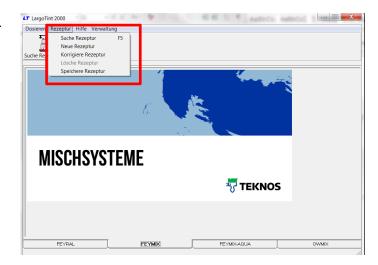
Note: If no printer icon is visible, the printer must be installed.

		LargoTint 2000	art.	
Dispense Recipe He	lp Maintenance			
Name	Grünbeige RAL	01.12.2015	2	ALPORTYL EMAILLACK LE Soldengibrunder Zanklengenetensluck auf Acryh- tharbaist Mochon II ne Hainer 279 (20 spez- Amendhagen 51 vol.) Topfate La. 24 Students Van Studen 182 0-89. UN 4-8eheter Vandisnen mit 20-05 V. Kodismung 1800 deet 65. Soldhiffram and a. Stude bis 20°C. Backten is das artsprechende Mikhälat Nethans 2. Soung- studie 3 kans de freise annyle Mikhagen 101. jan vol. anex densister 279. geno
	LE 80 weiss	791.96g		24 heures à 20°C. Viscosité à gicler 18-20 sec./com DIN 4. Diluer avec 20-30 % de dilutif 13000 ou 95.
53700080		17.00		Ponçable après env.1 heure de séchage à 20°C.
537000182	LE 182 Schwarz	17.96g		
		17.96g 62.69g 127.39g		
537000182 53700021	LE 182 Schwarz LE 21 Gelb	62.69g 127.39g		Regardez s.v.p. la fiche technique correspondante



6. Creating your own recipes

Open the menu item "Recipe"/"New recipe".



Enter the required recipe information:

- Enter the number, designation, if applicable the customer and remarks
- Your entries can be made freely. The fields permit an alphanumeric entry
- You can find your recipe again with the number

67 Store Recipe x Number Name Custome Remark Rem # In • 0 Rem # • Prod ID # 0 • 0 g Base Colorant 1 0 g 0 g Colorant 2 Colorant 3 0 g - 9 0 9 0 9 Colorant 4 2 Pr STOP Colorant 5

Now select the product ID with which you wish to save your recipe. The product ID corresponds to the required quality of your recipe.

		Store Recipe	
Number	XY		
Name	TEST 1		
Customer	Mustermann		
Remark	Farbton IT535	Rem # 0	I 🚽
		Rem #) ·
		Prod ID #	5356 Alpocryl LH
			5356 Alpocryl LH 5360 Alpocryl HR
Base		0 g	5364 ALPOCRYL RF 5364
Colorant 1		0 g	5371 Alpcryl Struktur 5372 Alpocryl KF
Colorant 2		0 g	5377 Feyco Perl 4:1
Colorant 3		0 g	5381 Alpocryl Eisenglimme 5393 Alpocryl LE
Colorant 4		0 g	The Share
Colorant 5		p 0	I STOP



Enter the required recipe composition.

The recipe components are suggested by double-clicking in the fields Colorant 1-5. Doubleclick to select the right component.

Note: FEYRAL is a full-colour system and for this reason and for this reason the "Base" field should not be filled out! With FEYMIX and FEYMIX-AQUA it must be filled out.

		Store Recipe		x
Number	XY			
Name	TEST 1			
Customer	Mustermann			
Remark	Farbton IT 535	Rem #	0	•
		Rem #	0	•
		Prod ID #	5356 Alpoc	ryl LH 🛛 🔻
Base		0 g		
Colorant 1	T	g		
Colorant 2	53700080	0 g		
Colorant 3	537000150 537000159	0 g		
Colorant 4	537000161 537000182	0 g	1	2 pr-
Colorant 5	53700020 S	0 g		<u></u>

Then enter the weight of the individual recipe component:

Notes:

Enter the weights according to their mixture. It is not necessary to reach 100%.

Any required additives as for Alpocryl KF 30% Grundlack KF 636000 must be manually added to the recipe. The programme does not automatically calculate the quantity of the additives for the different qualities.

To extrapolate the recipe to a specific weight, enter the required weight in the field highlighted in red in grams and confirm with [ENTER] to start calculation.

Number	XY					
Name	TEST 1		1			
Customer	Mustermann					
Remark	Farbton IT535	R	em #	0		-
		B	Rem #			-
		Pi	od ID ‡	t 5356 Alpo	cryl LH	•
Base		0	g			
Colorant 1	537000182	120	g			
Colorant 2	53700025	50	g		5	
Colorant 3	53700061	200	g			
Colorant 4		0	g	1 1	2 per-	
Colorant 5		0	g		V	STOP

		Store Re	cipe		
Number	XY				
Name	TEST 1				
Customer	Mustermann				
Remark	Farbton IT535		Rem #	0	Ŧ
	Γ	1000§	Rem # Prod ID #	0 # 5356 Alpocryl LH	•
7.c			0 g		
Base					
	537000182	324.3	32 g		
Colorant 1	537000182 53700025	324.3 135.1			
Colorant 1 Colorant 2			4 g		
Base Colorant 1 Colorant 2 Colorant 3 Colorant 4	53700025	135.1 540.5	14 g		

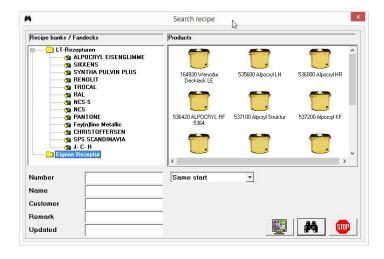


Click the Save icon to save the recipe.

		Store Re	cipe				
Number	XY						
Name	TEST 1						
Customer	Mustermann						
Remark	Farbton IT535		Rem	#	0		-
			Rem	#	0		-
	Γ	1000§	Prod	ID 1	# 5356 A	Іростуі LH	-
Base			0 c	I			
Colorant 1	537000182	324.	32 <u>c</u>				
Colorant 2	53700025	135.	14 <u>c</u>				
Colorant 3	53700061	540.	54 <u>c</u>				
Colorant 4			0 g		T D	2 per	
Colorant 5			0 0			<u> </u>	STOP

Searching and changing own recipes

Your recipes are contained in the "Eigene Rezepturen" (Own recipes) section.



These can be changed with the Recipe / Edit recipe menu item.

7		LargoTint 2000	- 🗆 ×
Dispense Recipe He Search Search reci Edit re- Detere	ipe		
Name Customer	splayed recipe polated 17 TEST 1 Mustermann Farbton IT pocryl LE 1 Y Kg	2.07.2016	ALPOORYS EMAILLACK LE Biodorgilisaeda: Casekongonentaline and Arcys- hambasis Machan (10:1 me Hiner 270, (10: spat. hambasis Machan (10:1 me Hiner 270, (10: spat. hambasis (10:1 me Hiner 270, (10: spat. hambasis) (10:1 me Hiner 270, (10: spat. biodorgilisaeda): Nediminary (10:00 doer 80. Schleifarra ach a. 1. Sturde biol 20°C. Bachtenis die das einze Nediminary (10: spat. Bachtenis die das einze Nediminary (10: spat. Bachtenis die das einze Archites annigen des applications späciales (10: spat.) (Peddie ann. des applications späciales (10: spat.) (Peddie ann.) des applications (
537000182 53700025 53700061	LE 182 Schwarz LE 25 Orange LE 61 Phtaloblau	324.32g 135.14g 540.54g	DI H4 Daversere 20:001 té déseri f 2009 ev 66,9 DI H4 Daversere 20:001 té déseri f 2009 ev 66,9 Regardez 3 v p. la fiche technique correspondante Act. Nr. 533300
1.012 Kg/L	FEYMIX		



7. Working with the scale

Note: The following functions are available when the scale was activated in the setup programme.

7.1. Starting the weighing process

Open the main weighing function window.

LargoTint 2000		_02
Dosieren Rezeptur	Hilfe Verwaltung	
13L		
En l	8 0	
unite Descentra EE	Etikett drucken - F4 Einwiegen - F6	

7.2. Elements of the weighing dialogue

Various functions can be selected from this window.

The programme imports the container/base size from the main window; this can then be changed before weighing. Position the mouse pointer in the input field and enter the new volume (confirm with the Enter key to update the recipe).

C 51010-B			X
Р	5000.00 g	5000.00 g	T
C05	9.63 g	0.00 g	
C06	9.26 g	0.00 g	
C09	14.42 g	0.00 g	
Gebindegröße (L	.) 5		

If you wish to start weighing the recipe, select one of the components (by clicking) and then the weighing command button (in the top example the component C06 was selected).

C 51010-B		
P	5000.00 g	5000.00 g
C05	9.63 g	0.00 g
C06	9.26 g	0.00 g
C09	14.42 g	0.00 g
Gebindegröße (L	.) 5	



If the scale has to be manually tared (the programme also shows a message), then click the tare command button (with the "Hand" icon).

S1010-B		
P	5000.00 g	5000.00 g
C05	9.63 g	0.00 g
C06	9.26 g	0.00 g
C09	14.42 g	0.00 g
Gebindegröße (I	_) 5	

If too much of one component was weighed, the programme can calculate the recipe based on the one excessively dosed component by clicking the new calculation command button (with the "calculator" icon).

<u>C</u> 51010-B			×
P	5000.00 g	5000.00 g	
C05	9.63 g	0.00 g	
C06	9.26 g	0.00 g	
C09	14.42 g	0.00 g	
Gebindegröße (L	.) 5		

If the weighed recipe deviates from the original and if it should be saved in the user file (for a subsequent order), then click the Save button to save the current recipe entries.

C 51010-B		2
P	5000.00 g	5000.00 g
C05	9.63 g	0.00 g
C06	9.26 g	0.00 g
C09	14.42 g	0.00 g
Gebindegröße (L	.) 5	



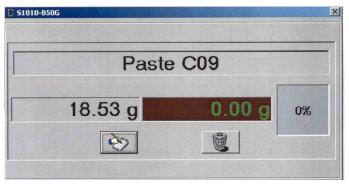
7.3. Weighing process

At the beginning of the weighing procedure, the programme always requests taring of the scale. The weighing window is then opened and the programme starts scale monitoring.

The article number of the colorant is shown in the weighing window. In the middle the target weight as well as the current scale indication is shown (in green) and a percentage on the right.

If some of the component is then added, the scale shows the new weight as well as the percentage for the new ratio. As long as there is a large difference from the target weight, the background stays green – but then changes to yellow when the target weight is approached.

When the target weight is almost reached, the background of the percentage changes to red.



51010-850G		
Paste	C09	
18.53 g	7.90 g	43%
&		



When the target weight is reached, the percentage changes to a stop sign.

When the "Notebook" is clicked, the programme is told to save the weight.

If the bin button is clicked, the programme changes back to the main weighing window without saving the current weight.

S1010-850G	×
Paste	e C09
18.53 g	19.40 g STOP
X	



8. Backing up your own recipes

To backup your own recipes switch to the C:/Tint200/Data1 directory and locate the file: LTUSR.LRF

Copy this file to a different directory to back up your own recipes.

When the file in C:/Tint2000/Data1 is lost or if the software is reinstalled, you can simply replace the file.

Repeat the procedure with the directorys Data2, Data3 and Data4.

eben Ansicht			
Dieser PC → Lokaler Datenträger (C	:) → TINT2000 → DATA1		
Name	Änderungsdatum	Тур	Größe
FEYCO03.LH2	31.03.2016 07:21	LH2-Datei	1 997 KB
FEYCO03.LRC	22.01.2016 09:12	LRC-Datei	1 KB
FEYCO03.LRP	30.10.2013 15:04	LRP-Datei	8 KB
FEYCO03.LRT	30.03.2016 16:24	LRT-Datei	20 672 KB
FEYCO03.LRX	30.03.2016 16:01	LRX-Datei	4 KB
FEYCO03.LRZ	31.03.2016 07:02	LRZ-Datei	162 KB
LTBACKNG.BMP	02.03.2015 12:14	Bitmapbild	862 KB
LTBASCST.CFG	03.02.2016 14:57	CFG-Datei	1 KB
LTLABEL.CFG	03.02.2016 14:57	CFG-Datei	2 KB
LTLABEL1.CFG	03.02.2016 14:57	CFG-Datei	2 KB
LTLABEL2.CFG	03.02.2016 14:57	CFG-Datei	2 KB
LTMACHIN.CFG	01.07.2016 15:23	CFG-Datei	2 KB
LTPS2LOG.DAT	13.07.2016 07:30	DAT-Datei	5 KB
LTUSR.LRF	12.07.2016 13:21	LRF-Datei	1 KB
LTWINLVL.DAT	03.02.2016 14:57	DAT-Datei	3 KB
LTWINPS2.CFG	01.07.2016 15:23	CFG-Datei	51 KB